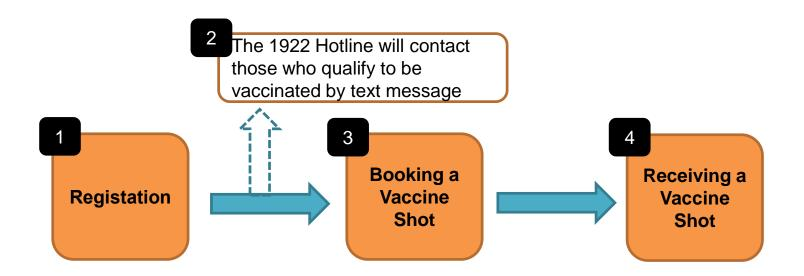
# **Important Notice**

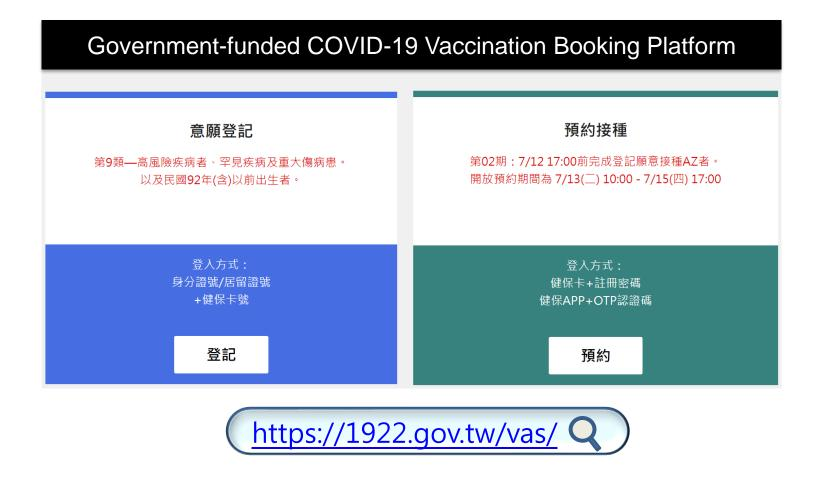
Foreign workers with National Health Insurance who qualify to receive a COVID-19 vaccination can register online and book a time and place to receive a vaccine shot







### How to Use the Vaccination Registration and Booking System

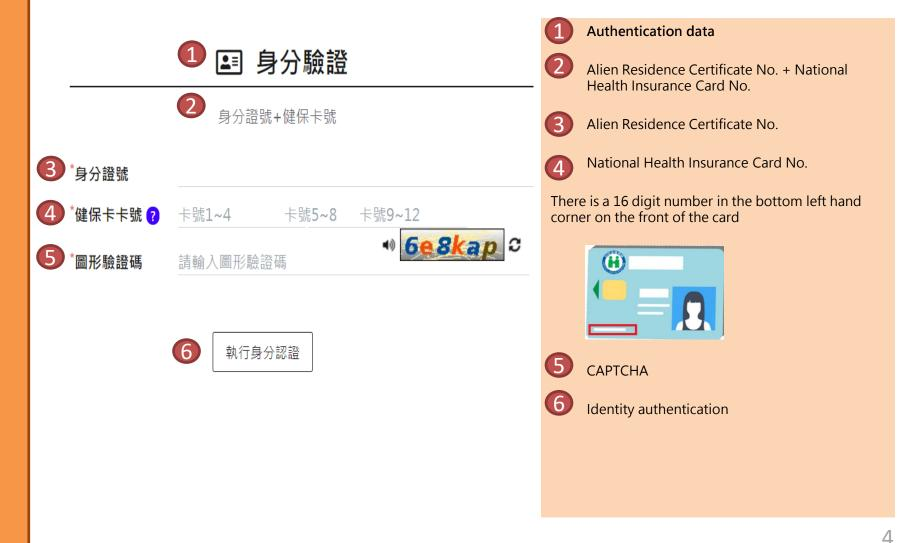








# Step 2 – Enter Personal Data





## Step 3 – Select a Vaccination Area and Vaccine Brand

|          | 🚺 💉 接種意願登記  | 1 | Vaccination Registration   |
|----------|---|---|--|
| 2        | *皆為必填欄位,請確實填寫欄位,以免影響自己的權  | 2 | All these rows must be filled out, please do so accurately to avoid adversely impacting your rights  |
|          |   | 3 | Alien Residence Certificate No.  |
| 3 身分證號   |   | 4 | Name   |
| 4 姓名     |   | 5 | Cell Phone No.   |
| 5 手機號碼   |   | 6 | Select a vaccination area<br>County/City, Administrative area  |
| 6 選擇接種區域 | 臺北市 ▼ 萬華區 ▼   |   | <b>Select a vaccine brand</b><br>AZ (AstraZeneca)<br>Moderna   |
| 7 選擇疫苗種類 | <ul> <li>AZ</li> <li>莫德納</li> <li>系統預設 2 種疫苗皆有意願施打,若要取消請將打勾處</li> </ul> | 8 | The system default setting is that both vaccine<br>brands are ticked. If you want to cancel one of the<br>vaccine choices simply click the tick next to the<br>brand you do not want to receive. |
|          |   | 9 | Confirm  |
|          |   |   |  |
|          | 9 確認送出  |   |  |

Source: Central Epidemic Command Center



5

# **Step 4** – Successful Registration

1

WORKFORCE DEVELOPMENT AGENCY, MINISTRY OF LABOR

|   |                     | Vaccination registration confirmed details        |
|---|---------------------|---|
|   |                     | 2 Time of registration                            |
|   | ① 遂 接種意願結果          | Please note that this registration indicates      |
| <u>.</u>  | ● ● 」女性总原和木         | willingness to receive a vaccination and          |
| 2 登記完成時間:2021/07/06 14:06:06<br>提醒您!此處僅完成施打意願及疫苗種類登記,後續疫苗"預約接種"登記時間,待由指揮中心另行公 |                     | preferred vaccine brand. Vaccine shot             |
|   |                     | registration times will be announced by the       |
|   |                     | CECC at a later date                              |
| 3 登記序號  |                     | Begistration No.                                  |
|   |                     | 4 Alien Residence Certificate No.                 |
| 4 身分證號  |                     | 5 Name  |
| 5 姓名  |                     | 6 Cell Phone No.                                  |
|   |                     | Vaccination area                                  |
| 6 手機號碼  |                     | 8 Vaccine brand                                   |
| 7 接種區域  | 臺北市                 | 9 Change registration                             |
|   | AZ或莫德納              | If the data provided is inaccurate please repeat  |
| 8 疫苗種類  |                     | the registration process                          |
|   |                     | O Cancel registration                             |
|   | (1) 修改登記<br>10 取消登記 | If you change your mind and decide not to get     |
|   |                     | vaccinated then please cancel your registration 6 |
| 資料來源:中央流行   | ,<br>「疫情指揮中心        | 🖌 勞動部勞動力發展署                                       |

2

The 1922 Hotline will send a text notification to those who qualify to receive a vaccine shot



# 1922

COVID-19公費疫苗登記序 號: 0000000000,請於O 月O日-O月O日選擇您所登 記接種地點: OOO 之接種 站進行預約接種登記。



Go to the 1922.gov.tw website and select the location where you would like to receive the vaccine shot and the brand of vaccine



National Health Insurance cards can be used to select a vaccination location and time period using appointment booking machines at convenience stores, pharmacies or health centers





資料來源:中央流行疫情指揮中心



# Step 2 – Select Vaccine Shot Booking Method



You will need a National Health Insurance card and a card reader

- National Health Insurance card + Registration password
- Health Insurance APP + OTP authentication code



### 全民健保行動快易通APP





**App Store** 



# **Step 3 – Completing Identity Verification**



Using health Insurance APP + OTP authentication

 Please input your Alien Residence Certificate No.
 Health Insurance APP authentication code
 CAPTCHA

Δ

"Identity Verification"

After completing the identity verification process select a preferred location and time to receive your vaccine shot

10

Receiving a Vaccine Shot Be sure to arrive on time for your vaccine shot Those who miss a reserved vaccine shot will have to wait until the next time the system accepts bookings to make a new appointment

If you encounter any difficulties booking a vaccine shot call the 1955 Hotline or seek assistance from the 1955 E-Line text customer service

# LINE 2+



